THE SOWER

SEEDS



FOCUS MATTHEW 13:3-4 & 20-23

God's word is like a seed! Jesus told a parable that explained four different ways seeds are planted in our hearts!

MATERIALS

The Sower picture (1 per child) 1 cup/pot for each flower (rocky, thorny and good soil) Heart and seeds (1 set per child) Bird hand puppet 1 rocky flower (1 per child) 1 thorny flower and 2 signs (1 per child) 1 good soil flower and 3 signs (1 per child) Crayons, scissors, glue and tape

ACTIVITIES

1. INTRODUCTION


TALK: Jesus told a parable of a farmer who went out to plant seeds. Some seed fell along the path, some seed fell among rocks, some among thorns and others on good soil.

ACTIVITY: While your Tiny Arrow is coloring, point out each section.

2. SEED ALONG THE PATH

TALK: The seeds along the path are when we hear God's word, but do not understand it. His word is taken away from our heart and does not grow.

ACTIVITY: Color the bird hand puppet, heart and seeds. Then have your Tiny Arrow try to place the seeds on top of the heart, while you quickly snatch them away with the bird puppet.



CORRESPONDING VERSE

THEN HE TOLD THEM MANY THINGS IN PARABLES, SAYING: "A FARMER WENT OUT TO SOW HIS SEED." MATTHEW 13:3



AS HE WAS GETTING THE SEED, SOME FELL ALONG THE PATH, AND THE BIRDS CAME AND ATE IT UP. MATTHEW 13:4

ACTIVITIES

3. SEED AMONG THE ROCKS

TALK: The seeds among the rocks are when we hear God's word and are joyful about it. But when trouble or persecution comes because of it, we do not last long and fall away from what God told us. Our joy only lasts a short time because we have no root in the rocky ground.

ACTIVITY: Paint the Popsicle stick flower stem, then tape on the flower head. Put plant under a lamp and gently push the petals so they are facing downward and look like they have drooped.

4. SEED AMONG THE THORNS

TALK: The seed among the thorns is when we hear God's word and do not quite understand it. There are always thorns poking us, making us grow crooked and angled and we do not bear any fruit. The thorns are when we let worry and wealth distract us from God's purpose and do not do anything worthy of the kingdom.

ACTIVITY: Paint the popsicle stick flower stem, then tape on the flower head. Color the signs that say *Worry* and *Deceitfulness of Wealth* then tape them onto the popsicle sticks and place them on either side of the flower.

5. SEED ON GOOD SOIL

TALK: The seed on good soil is when we hear God's word and understand it. Since we have nothing distracting us from it, we can to tell others God's word and plant seeds of our own! We tell 30 people and they grow! We tell 60 people and they grow! We even tell 100 people and they grow too!

ACTIVITY: Paint the popsicle stick flower stem, then tape on the flower head. Color the signs of 30, 60 and 100 flowers then tape them to their own popscile stick and place them around the flower.

BONUS: Sing "God's Seeds" song while children are coloring.

OPTIONAL: Hand out each child a bible verse to take home.

THE SEED FALLING ON GOOD SOIL REFERS TO SOMEONE WHO HEARS THE WORD AND UNDERSTANDS IT. MATTHEW 13:23




THE SEED FALLING ON ROCKY GROUND REFERS TO SOMEONE WHO HEARS THE WORD AND AT ONCE RECEIVES IT WITH JOY. BUT SINCE THEY HAVE NO ROOT, THEY LAST ONLY A SHORT TIME. WHEN TROUBLE OR PERSECUTION COMES BECAUSE OF THE WORD, THEY QUICKLY FALL AWAY. MATTHEW 13:20-21

THE SEED FALLING AMONG THE THORNS REFERS TO SOMEONE WHO HEARS THE WORD, BUT THE WORRIES OF THIS LIFE AND THE DECEITFULNESS OF WEALTH CHOKE THE WORD, MAKING IT UNFRUITFUL. MATTHEW 13:22


BUT THE SEED FALLING ON GOOD SOIL REFERS TO SOMEONE WHO HEARS THE WORD AND UNDERSTANDS IT. THIS IS THE ONE WHO PRODUCES A CROP, YIELDING A HUNDRED, SIXTY OR THIRTY TIMES WHAT WAS SOWN. MATTHEW 13:23









HEART & SEEDS




YOU WILL PLACE THE HEART DOWN FIRST, (ONE HEART GOES IN EACH CUP/POT). THEN PLACE THE SEEDS ON TOP AND THEN FILL WITH THE MATERIAL; STONES/PEBBLES, BLACK ROCKS & SAND/DIRT.






YOU START BY MAKING A BASIC COOTIE CATCHER, THEN ADD FOUR NEW FOLDS.



YOU START BY MAKING A BASIC COOTIE CATCHER, THEN ADD FOUR NEW FOLDS.



YOU START BY MAKING A BASIC COOTIE CATCHER, THEN ADD FOUR NEW FOLDS.



POT

CHOOSE POTS THAT ARE CONNECTED, SEPARATE OR CUPS FOR THE FLOWERS!



OPTIONAL: WRITE NAMES ON THE CUP/POT

FILLER MATERIAL

ROCKS



1 CUP PEBBLES
OR STONES

THORNS

1 CUP BLACK ACRYLIC ICE ROCKS

GOOD SOIL



THE QUANTITY WILL DEPEND ON THE CUP/POT THE FLOWERS SIT IN. 1 CUP/POT FOR EACH FLOWER.

ROCKY FLOWER

USE TEMPLATE TO CUT OUT PETALS (MAKE 7 TOTAL) PLACE BRADS THROUGH - PETAL AND CIRCLE

> SECURE BRADS THROUGH PETAL AND CIRCLE

7 BRADS


USE TEMPLATE TO CUT OUT CIRCLES (MAKE 2 TOTAL)

USE X-ACTO TO PRECUT HOLES FOR BRADS TO GO INTO PETAL AND CIRCLE THEN PLACE BRAD THROUGH BOTH

ROCKY FLOWER

TAPE FLOWER INTO POPSCILE STICK TURN PETALS DOWN TO MAKE THEM DROOP

PETALS FOR FLOWER ON ROCKY SOIL



THORNY FLOWER

USE TEMPLATE TO CUT OUT PETALS (MAKE 8 TOTAL)

2 BRADS

3 MINI POPSICLE

STICKS

USE

DRILL TO

MAKE HOLES IN POPSICLE

STICKS

USE TEMPLATE TO CUT OUT CIRCLES (MAKE 2 TOTAL)

GOOD SOIL FLOWER

GLUE PETALS ON TOP OF YELLOW CIRCLE

OVERLAP HOLES IN MINI POPSICLE STICKS


ADD BRAD THROUGH HOLES AND SECURE

THORNY FLOWER

TAPE FLOWER INTO POPSICLE STICK

GLUE OTHER YELLOW CIRCLE ON TOP OF THE PETALS SO THE FRONT AND BACK HAVE A FULL YELLOW CIRCLE AND LOOK THE SAME

PETALS FOR FLOWER ON THORNY SOIL



THORN SIGNS

PRINT & PRECUT





1 MINI POPSICLE STICK

1 POPSICLE STICK

THORN SIGNS

TAPE PAPER TO POPSICLE STICK









GOOD SOIL FLOWER

USE TEMPLATE TO CUT OUT PETALS (MAKE 8 TOTAL)

> ← USE TEMPLATE TO CUT OUT CIRCLES (MAKE 2 TOTAL)

1 GALLON SIZE POPSICLE STICK


GOOD SOIL FLOWER


GLUE OTHER YELLOW CIRCLE ON TOP OF THE PETALS SO THE FRONT AND BACK HAVE A FULL YELLOW CIRCLE AND LOOK THE SAME

> TAPE FLOWER INTO POPSICLE STICK

> > -

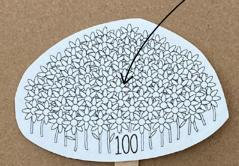
GLUE PETALS ON TOP OF YELLOW CIRCLE



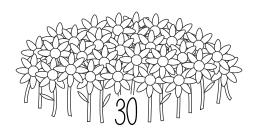



30, 60 & 100


TAPE PAPER TO POPSICLE STICK













It's time to scatter It's time to sow It's time to watch God's seeds grow

THE SEED FALLING ON GOOD SOLL REFERS TO SOMEONE WHO HEARS THE WORD AND UNDERSTANDS IT.	THE SEED FALLING ON GOOD SOIL REFERS TO SOMEONE	WHO HEARS THE WORD AND UNDERSTANDS IT.	MATTHEW 13:23
THE SEED FALLING ON GOOD SOLL REFERS TO SOMEONE WHO HEARS THE WORD AND UNDERSTANDS IT.	THE SEED FALLING ON GOOD SOIL REFERS TO SOMEONE	WHO HEARS THE WORD AND UNDERSTANDS IT.	MATTHEW 13:23