

PRAISE WEEK 2



PRAISE

PRAISE WEEK 2

THE CREATOR

FOCUS

PSALM 115:1-8, 11, 13, 15-16 & 18

God is our creator! We should praise him for everything He has done!

MATERIALS

The Creator picture

I Give Glory coloring page (1 per child)

Various circle objects

White paper and string and 2 clothespins (1 per child)

Play-Doh or Mold Magic for idol

Tent

White t-shirts (1 per child) & color powder

Blessed necklaces (1 per child)

Earth chalk drawing

Earth stickers (1 per child)

Worship song

Crayons, color powder, scissors and paint

ACTIVITIES

1. INTRODUCTION

TALK: Ask the children if they know who our Creator is.

ACTIVITY: Show children the The Creator picture and hang nearby for them to see.

THE OXIATOR

CORRESPONDING VERSE

2. GLORY

TALK: We need to give glory to God and not ourselves because of His love and faithfulness.

ACTIVITY: Color each child's hand with paint, and make a hand print on paper that says "I give glory to God because of his love and faithfulness". Then write each child's name next to their hand print. I GIVE GLORY
TO GOD
BECAUSE OF
HIS LOVE &
FAITHFULNESS

NOT TO US, LORD, NOT TO US BUT TO YOUR NAME BE THE GLORY, BECAUSE OF YOUR LOVE AND FAITHFULNESS.

PSALM 115:1

ACTIVITIES

3. WHERE IS GOD?

TALK: Some people ask where our God is. He is everywhere and in heaven!

ACTIVITY: Have children grab circle objects and make clouds out of paper. Cut out and hang in the tent with the string and clothespin.



CORRESPONDING VERSE

WHY DO THE NATIONS SAY, "WHERE IS THEIR GOD?" OUR GOD IS IN HEAVEN; HE DOES WHATEVER PLEASES HIM.

4. IDOLS CANNOT...

TALK: While Israel worshiped God, a lot of nations worshiped idols. Figures made by hands that could not speak, see, hear, smell, feel or walk!

ACTIVITY: Show child an idol made out of Play-Doh and point out how they cannot speak, see, hear, smell, feel or walk.



BUT THEIR IDOLS ARE SILVER AND GOLD, MADE BY HUMAN HANDS. THEY HAVE MOUTHS, BUT CANNOT SPEAK, EYES BUT CANNOT SEE. THEY HAVE EARS, BUT CANNOT HEAR, NOSES BUT CANNOT SMELL. THEY HAVE HANDS, BUT CANNOT WALK, NOR CAN THEY UTTER A SOUND WITH THEIR THROATS. THOSE WHO MAKE THEM WILL BE LIKE THEM, AND SO WILL THOSE WHO TRUST IN THEM. PSALM 115:4-8

5. HELP & SHIELD

TALK: God is the Israelites, the Priests and our help and shield!

ACTIVITY: Have children use powdered color to decorate their white t-shirts that say "The Lord is my Help and Shield".



YOU WHO FEAR HIM, TRUST IN THE LORD—HE IS THEIR HELP AND SHIELD. PSALM 115:11

6. BLESSINGS

TALK: The Lord blesses everyone who fears Him!

ACTIVITY: Color a necklace that says "The Lord has blessed me!" and have children draw a picture of themselves on it.



HE WILL BLESS THOSE WHO FEAR THE LORD—SMALL AND GREAT ALIKE.
PSAIM 115:13

ACTIVITIES

7. MAKER OF HEAVEN & EARTH

TALK: The Lord is the one who made heaven and earth! It is awesome to be blessed by Him!

ACTIVITY: Have children each color a section of the earth, in chalk, under the clouds.

8. HIGHEST HEAVEN

TALK: The highest heavens belong to God, but He has given the earth to us!

ACTIVITY: Give each child an earth sticker to add to the back of their necklace.

VERSE MAY YOU BE BLESSED BY

CORRESPONDING

MAY YOU BE BLESSED BY THE LORD, THE MAKER OF HEAVEN AND EARTH.

PSALM 115:15

THE HIGHEST HEAVENS
BELONG TO THE LORD, BUT
THE EARTH HE HAS GIVEN
TO MANKIND.

PSALM 115:16

9. ABLE TO PRAISE

TALK: We are alive and are able to praise with our lips!

ACTIVITY: Sing and dance to a worship song.

IT IS WE WHO EXTOL THE LORD BOTH NOW AND FOREVERMORE.

PSALM 115:18

OPTIONAL: Hand out each child a bible verse to take home.

NOT TO US, LORD, NOT TO US BUT TO YOUR NAME BE THE GLORY, BECAUSE OF YOUR LOVE AND FAITHFULNESS.

PSALM 115:1

THE CREATOR

I GIVE GLORY

109 01

BECAUSE OF

3 JN01 SIH

FAITHFULNESS

TENT & CHALK EARTH


I set up a tent and placed string from one side of the pole to the other to hold up the clouds. Then I made an earth below the tent out of chalk.





VARIOUS SIZES OF CIRCULAR LIDS

*AFTER SET UP I CHANGED THE PROCESS TO USING 2 SMALL CLOTHESPINS FOR EASILER USE



TIE A LOOP ON ONE END OF THE STRING

CLAMP CLOTHESPIN ON HOLE



*INSTEAD OF USING THE HOLE PUNCH I USED A CEOTHESPIN ON TOP & BOTTOM. 1 SECURING THE CLOUD & THE OTHER SECURING THE STRING WITH THE CLOUD TO THE STIRNG ON THE TENT.

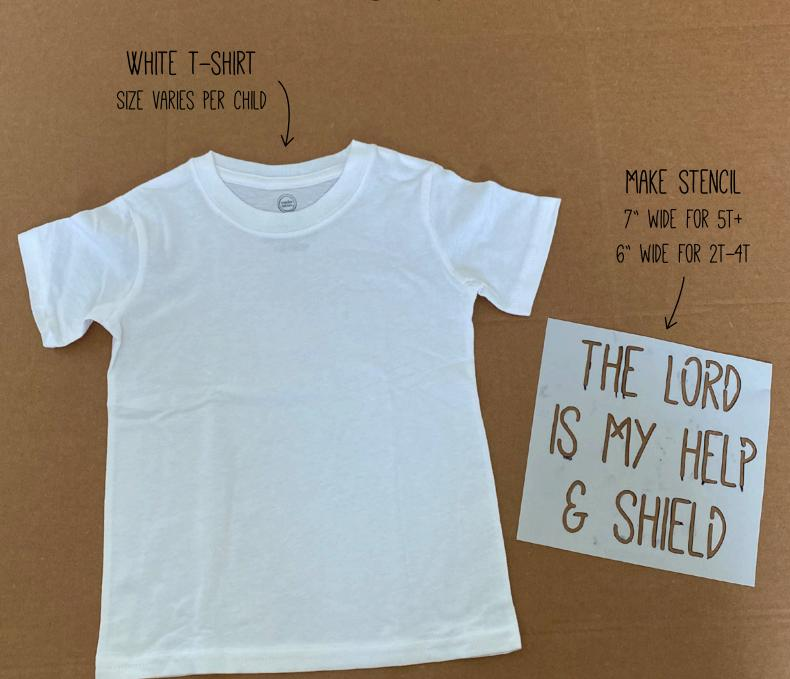


*INSTEAD OF TYING THE YARN TO THE CLOUD

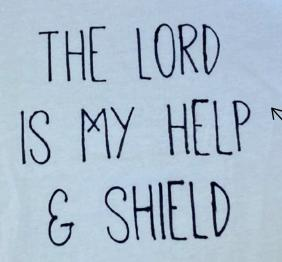
SECURE IT WITH A SECONDARY CLOTHESPIN

1

T-SHIRT



T-SHIRT



USE PERMANENT
MARKER TO
STENCIL ON
THE T-SHIRT

IH I ()KD IS MY HIP E SHIFID

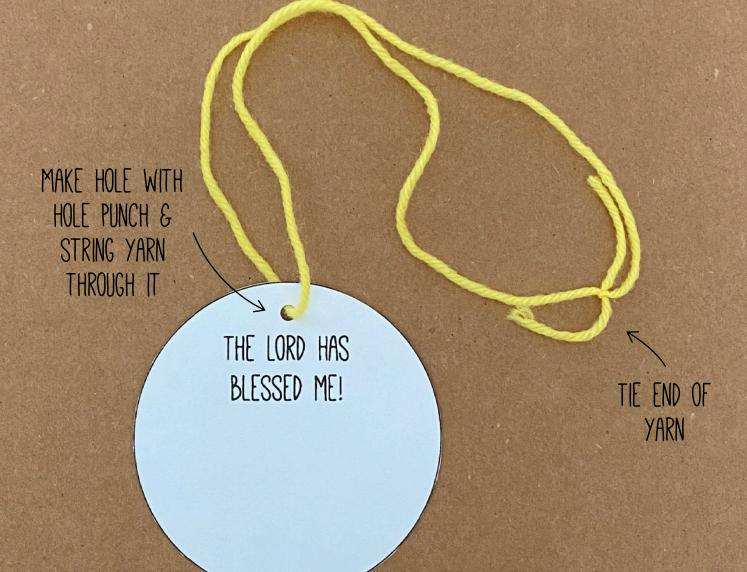
HH (IK) IS MY HIP (f SHIII)

NECKLACE



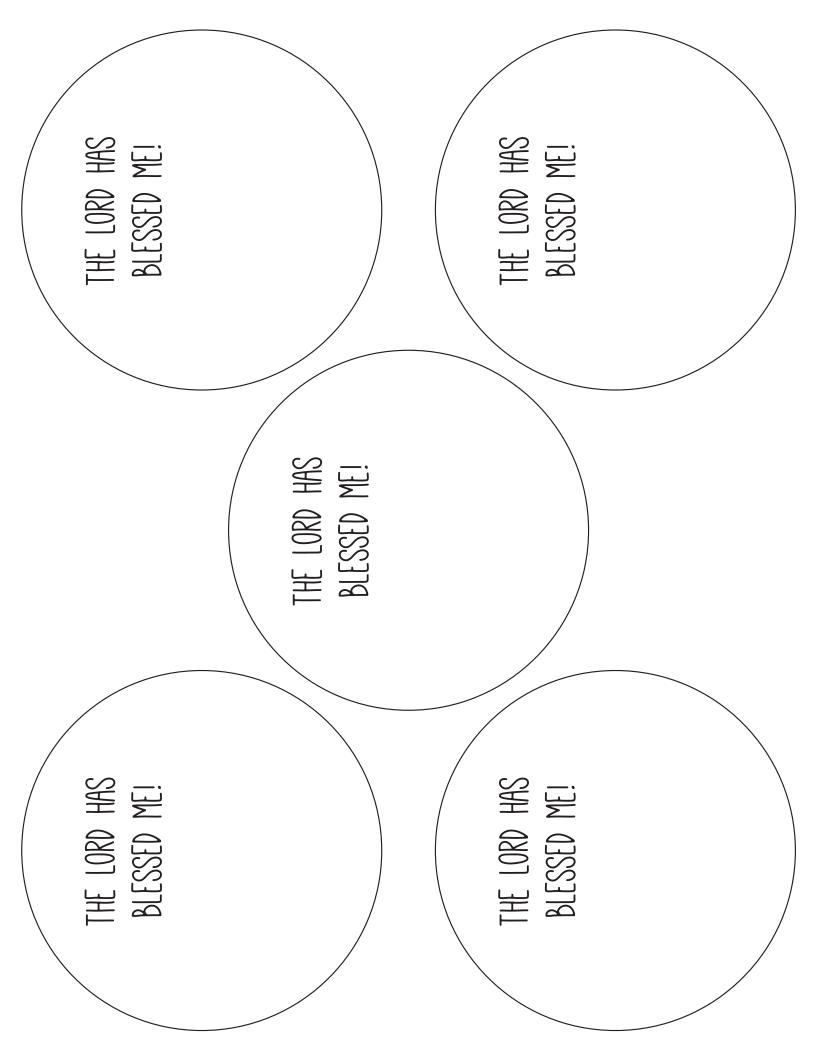


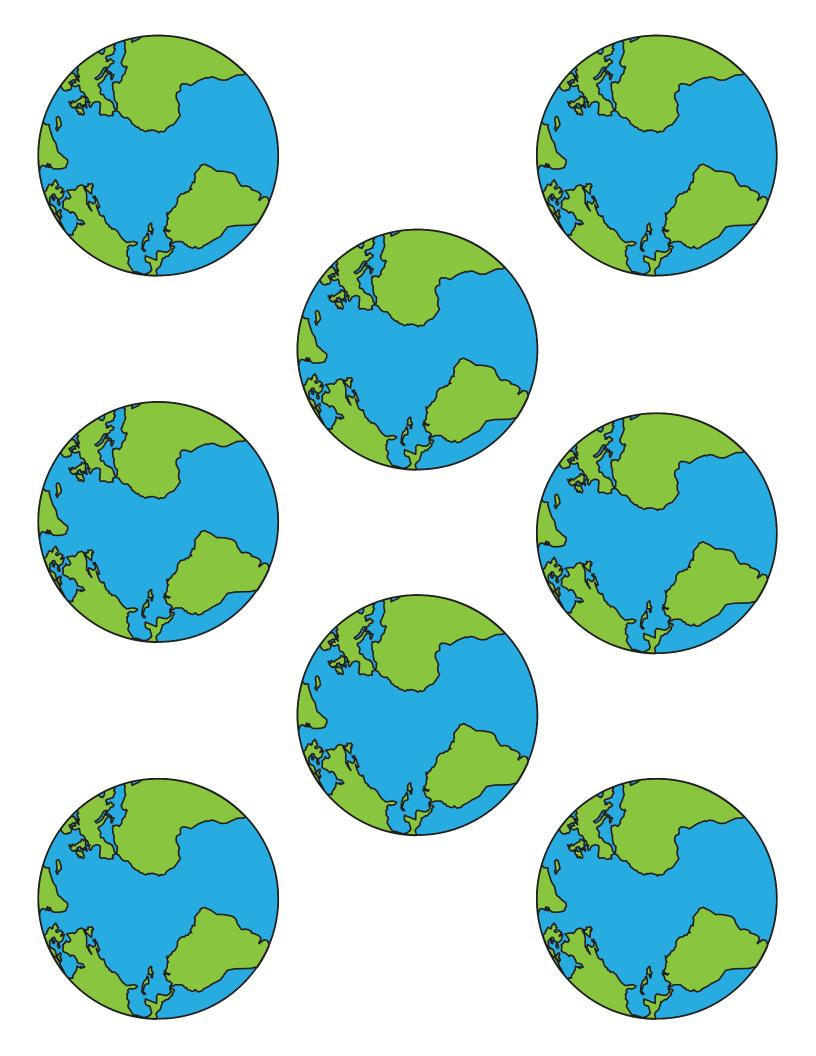
NECKLACE





PRINT GLOBE ON STICKER
PAPER, CUT OUT & PLACE
ON THE BACK OF THE
NECKLACE FOR ACTIVITY 8





NOT TO US, LORD, NOT TO US
BUT TO YOUR NAME BE THE GLORY,
BECAUSE OF YOUR LOVE
AND FAITHFULNESS.

PSALM 115:1

NOT TO US, LORD, NOT TO US
BUT TO YOUR NAME BE THE GLORY,
BECAUSE OF YOUR LOVE
AND FAITHFULNESS.

PSALM 115:1

NOT TO US, LORD, NOT TO US
BUT TO YOUR NAME BE THE GLORY,
BECAUSE OF YOUR LOVE
AND FAITHFULNESS.

PSALM 115:1

NOT TO US, LORD, NOT TO US
BUT TO YOUR NAME BE THE GLORY,
BECAUSE OF YOUR LOVE
AND FAITHFULNESS.

PSALM 115:1