PRAISE WEEK 3

AM

JESU?

2

PRAISE

PRAISE WEEK 3 HIS NAME

FOCUS

GENESIS 14:22, EXODUS 3:14, PSALM 47:8 & 113:4, PROVERBS 18:10, ISAIAH 7:14–15 & 42:8, PHILIPPIANS 2:9 & HEBREWS 5:9–10 God has many names, each tell something about him!

MATERIALS

His Name picture Fortified Tower coloring page (1 per child) Chalk world map Yahweh Made This coloring page (1 per child) Large sheet of white paper Chair/Throne Obstacle course Crown (1 per child)

Crayons, chalk and finger paint

ACTIVITIES

1. INTRODUCTION

TALK: Ask the children if they know any of God's many names.


ACTIVITY: Show children the His Name picture and hang nearby for them to see.

2. MANY NAMES FOR GOD

TALK: God is called many names in the bible, and we are going to learn about 7 of them! Elohim, Yahweh, El Elyon, Adoni, Immanuel, I AM and Jesus.

ACTIVITY: Color the tower with the names on them.





THE NAME OF THE LORD IS A FORTIFIED TOWER; THE RIGHTEOUS RUN TO IT AND ARE SAFE. PROVERBS 18:10

CORRESPONDING VERSE

ACTIVITIES

3. ELOHIM

TALK: Elohim means Supreme God, Judge and Creator. God is the God of the whole world! His name should be praised by every part of the world that he made!

ACTIVITY: Have all kids run to a different part of the world map drawn in chalk and praise His name from around the world!

4. YAHWEH

TALK: Yahweh is the name God calls himself.

ACTIVITY: Draw a picture of something Yahweh made and write Yahweh's name on the line.

5. EL ELYON

TALK: El Elyon means the Most High God!

ACTIVITY: Have children paint the palm of their hands and jump as high as they can and touch the paper.

6. ADONI

TALK: Adoni means Lord or Master. It is like you come to him on his throne like a knight visiting a King or Lord.

ACTIVITY: Have children come before chair/throne like someone talking to a King or Lord on a throne.

BONUS: Give the children a sword to hold-like a knight before a king.

7. IMMANUEL

TALK: Immanuel means God with us! He is with us and helps us! Like when your parent takes your hand and leads you the right way, God will take our hand and lead us the right way!

ACTIVITY: Set up a small obstacle course for the child to go through with their parent holding their hand and walking them through it. If the child is willing, have them close their eyes and rely solely on the parent to lead them.

CORRESPONDING VERSE

THE LORD IS EXALTED OVER ALL THE NATIONS. PSALM 113:4

I AM YAHWEH, THAT IS MY NAME! ISAIAH 42:8

"I HAVE LIFTED MY HAND TO THE LORD, GOD MOST HIGH." GENESIS 14:22.

GOD REIGNS OVER THE NATIONS; GOD IS SEATED ON HIS HOLY THRONE. PSALM 47:8

WILL CALL HIM IMMANUEL... HE KNOWS ENOUGH TO REJECT THE WRONG AND CHOOSE THE RIGHT. ISAIAH 7:14-15



ACTIVITIES

8 TAM

TALK: God told Moses his name was I AM. God is the same God from the beginning to the end and everywhere in between.

ACTIVITY: Have kids call out the first and last book and some in between and say He is the God of them all.

BONUS: Show children a watch and tell them he was the same yesterday, as he was today, as he will be tomorrow! He is the same for all time!

9. JESUS

TALK: Jesus means God is Salvation! He saved us! He is the King of kings and the High Priest!

ACTIVITY: Make a crown for Jesus.

10. NAME ABOVE ALL NAMES

many names!

TALK: God has many names!

ACTIVITY: Color the coloring page of God's

ONCE MADE PERFECT, HE BECAME THE SOURCE OF FTERNAL SALVATION FOR ALL WHO OBEY HIM AND WAS DESIGNATED BY GOD TO BE HIGH PRIEST IN THE ORDER OF MELCHIZEDEK. HEBREWS 5:9-10

THEREFORE GOD EXALTED HIM TO THE HIGHEST PLACE AND GAVE HIM THE NAME THAT IS ABOVE EVERY NAME. PHILIPPIANS 2:9

OPTIONAL: Hand out each child a bible verse to take home.

THE NAME OF THE LORD IS A FORTIFIED TOWER; THE RIGHTEOUS RUN TO IT AND ARE SAFE.

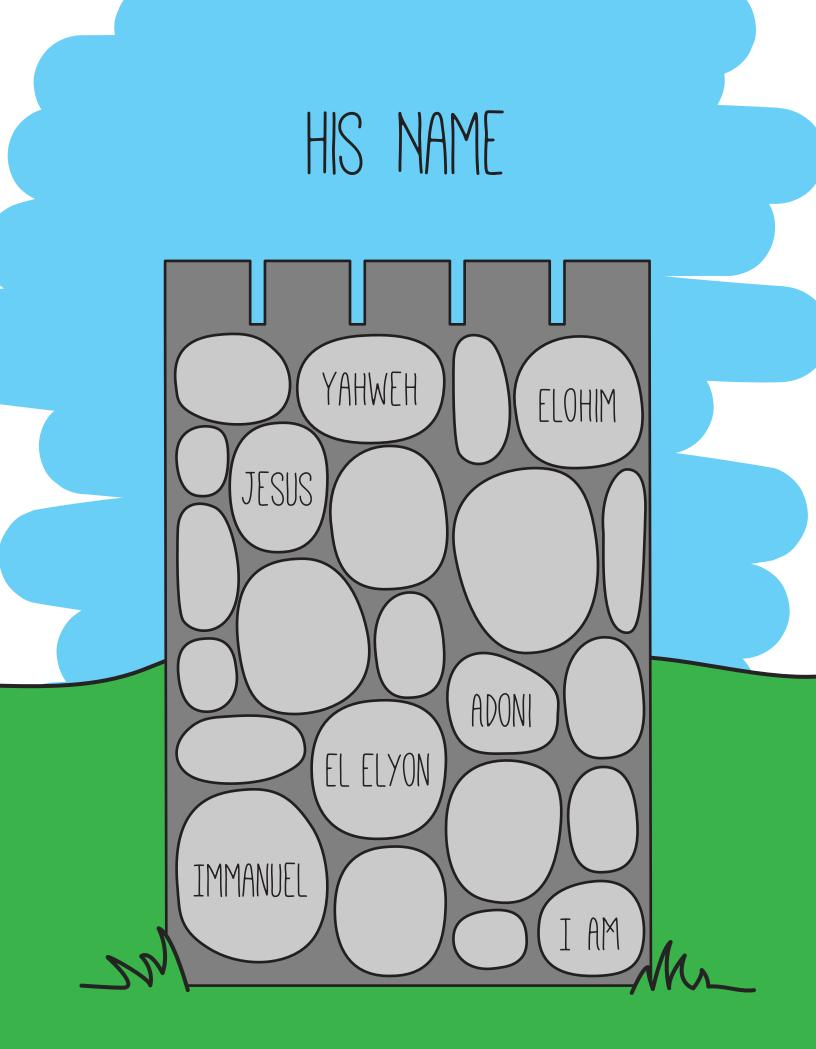


CORRESPONDING VERSE

"T AM WHO T AM." FXODUS 3:14


JESUS CHRIST IS THE SAME YESTERDAY AND TODAY AND FORFVER. HEBREWS 13:8

PROVERBS 18:10



THE NAME OF THE LORD IS A FORTIFIED TOWER; THE RIGHTEOUS RUN TO IT AND ARE SAFE.

PROVERBS 18:10



WORLD MAP

I used chalk to draw the world map on the driveway. Large enough for the children to run to and have space.



MADE THIS

GOD MOST HIGH

I taped two long pieces of white paper together and then taped them to the side of the house.



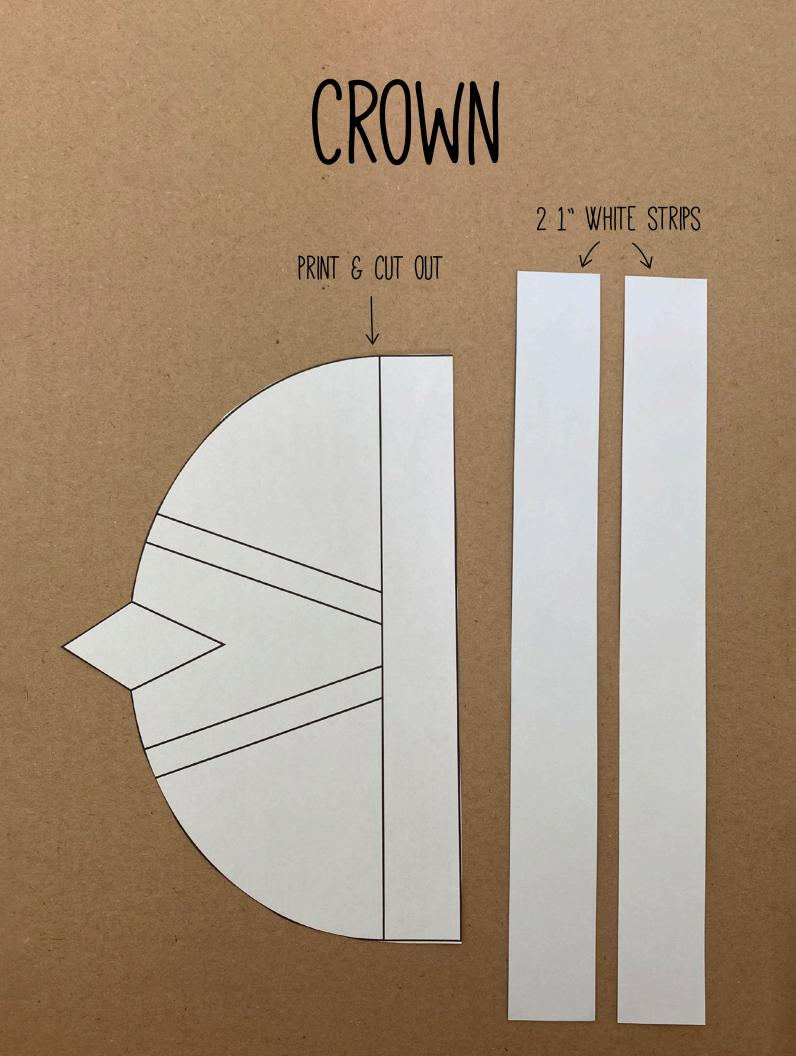
OBSTACLE COURSE

I used various child friendly toys, chalk, thick yarn and poles to form a criss cross pattern, and milk cans for the children to walk from one end to the other. I also made a castle like structure with 4 pieces of large cardboard taped together, and the 7 names we learned written on the stones.



YARN PATHWAY





CROWN

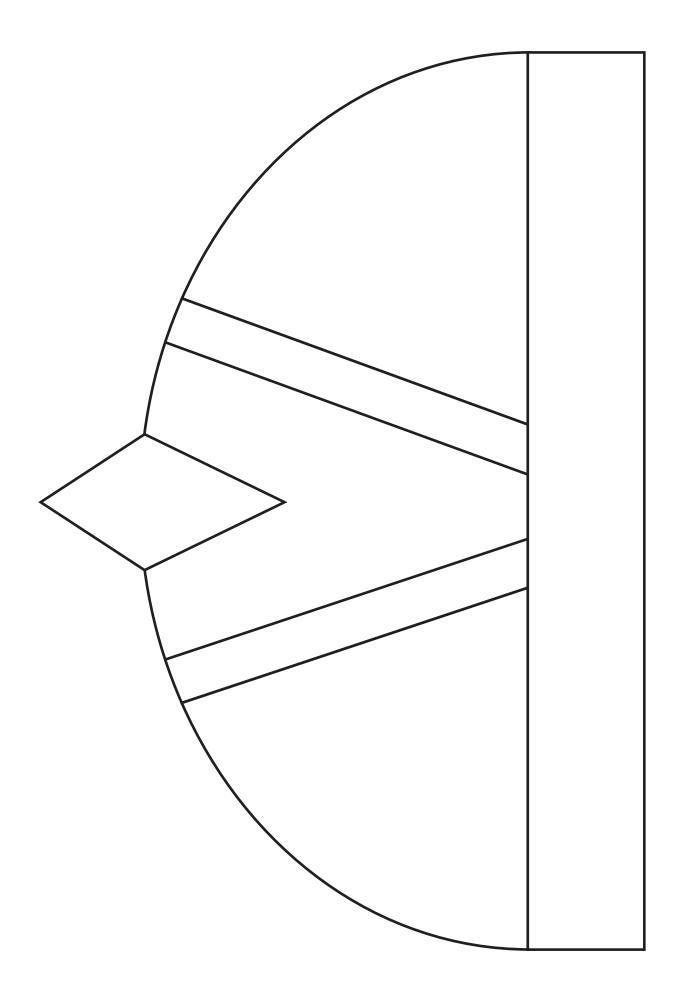
TAPE ENDS OF STRIPS TOGETHER

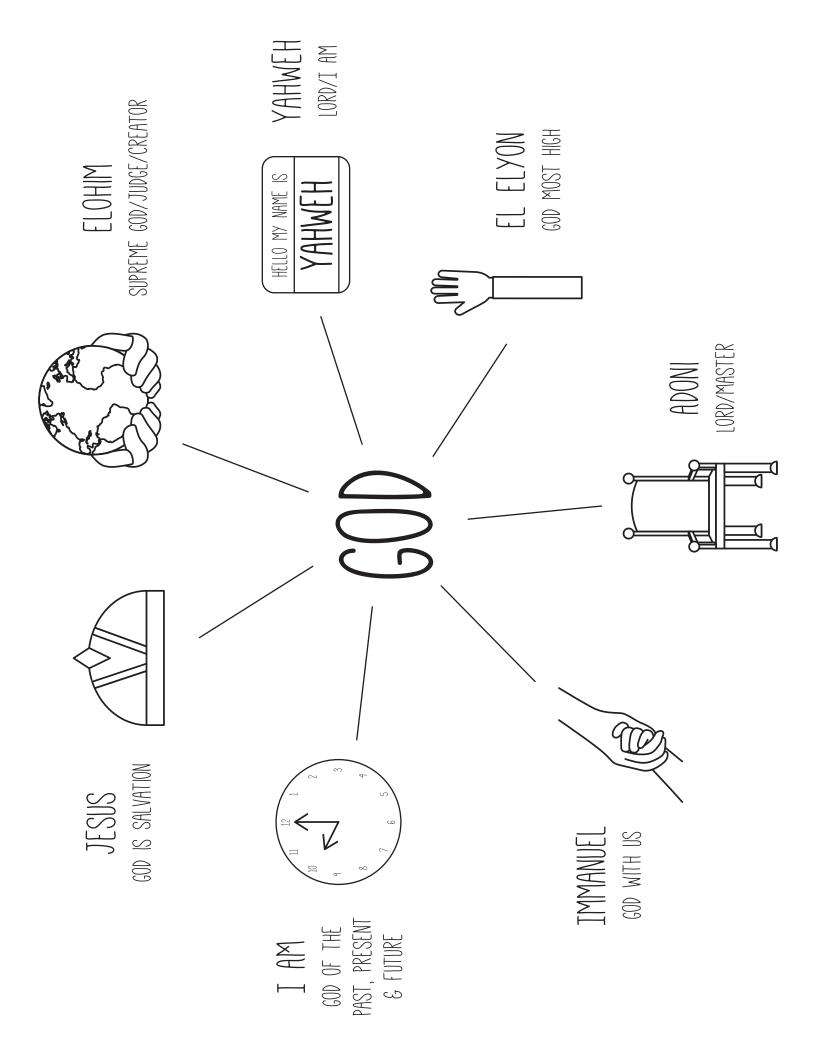
PLACE STRIPS BEHIND CROWN & TAPE TOGETHER

 \leftarrow

 \geq

TAPE OTHER ENDS OF THE STRIPS TOGETHER SO IT WILL FIT SNUGLY ON CHILD'S HEAD





THE NAME OF THE LORD IS A FORTIFIED TOWER; THE RIGHTEOUS RUN TO IT AND ARE SAFE.	PROVERBS 18:10	THE NAME OF THE LORD IS A FORTIFIED TOWER; THE RIGHTEOUS RUN TO IT AND ARE SAFE.	PROVERBS 18:10
THE NAME OF THE LORD IS A FORTIFIED TOWER; THE RIGHTEOUS RUN TO IT AND ARE SAFE.	PROVERBS 18:10	THE NAME OF THE LORD IS A FORTIFIED TOWER; THE RIGHTEOUS RUN TO IT AND ARE SAFE.	PROVERBS 18:10