

## THE WORD WEEK 2



### THE WORD

#### THE WORD WEEK 2

#### THE POWER

#### **FOCUS**

GENESIS 1:31, JOB 23:12, ISAIAH 55:11, JEREMIAH 23:29, MATTHEW 4:4 & 24:35, LUKE 1:37, JOHN 1:1 & 1 THESSALONIANS 2:13

God's Words have power! Jesus was called the Word! His Word's made everything, they are our bread, they happen, never fail, are a hammer, never go away, we are thankful to have them and they are our treasure!

#### **MATERIALS**

The Power picture

Jesus coloring page and letters stickers (1 set per child)

Cup of words and paper (1 set per child)

Piece of bread (1 per child)

Jesus display with words

Balloon

Hammer and rock

Small bible or verse (1 per child)

Timeline coloring page (1 per child)

Small wooden treasure box and verse coins (1 set per child)

Crayons, paint, tape and glue

#### **ACTIVITIES**

#### 1. INTRODUCTION

TALK: Ask the children if they know about Jesus being the Word of God!

ACTIVITY: Show children The Power picture and hang nearby for them to see.


#### 2. THE WORD

TALK: Jesus is the Word! When we are reading the Bible, it is like we are seeing Him!

ACTIVITY: Find and circle the letters that spell out the words "Jesus" then fill in the rest of his picture with letters.

#### CORRESPONDING VERSE





IN THE BEGINNING WAS THE WORD, AND THE WORD WAS WITH GOD, AND THE WORD WAS GOD.

JOHN 1:1

#### **ACTIVITIES**

#### 3. EVERYTHING MADE

TALK: In the beginning the Word spoke everything into being!

ACTIVITY: Have children blow out letters from the cup using the straw and find out what the letters make, then draw it.



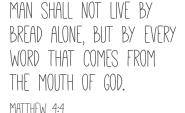
#### CORRESPONDING VERSE

GOD SAW ALL THAT HE HAD MADE, AND IT WAS VERY GOOD.
GENESIS 1:31

#### 4. OUR BREAD

TALK: We should live on God's Word, like we live on food!

ACTIVITY: Give each child a piece of bread and tell them the verse Matthew 4:4 as they eat it.



#### 5. IT HAPPENS

TALK: What Jesus says, happens!

ACTIVITY: Have Jesus with words coming out of his mouth, then have the children do what the Word says.



SO IS MY WORD THAT GOES
OUT FROM MY MOUTH: IT
WILL NOT RETURN TO ME
EMPTY, BUT WILL ACCOMPLISH
WHAT I DESIRE AND ACHIEVE
THE PURPOSE FOR WHICH I
SENT IT.

#### 6. IT WILL NOT FAIL

TALK: No Word of the Lord will fail.

ACTIVITY: Inflate a balloon and write God's Word on it, then play with the children to keep it off the ground.



NO WORD FROM THE LORD WILL EVER FAIL.

ISAIAH 55:11

#### 7. A HAMMER

TALK: God's Word is like a hammer that breaks rocks into pieces!

ACTIVITY: Have the children watch you break a rock into pieces using a hammer.


IS NOT MY WORD LIKE FIRE," DECLARES THE LORD, "AND LIKE A HAMMER THAT BREAKS A ROCK IN PIECES? JEREMIAH 23:29

#### **ACTIVITIES**

#### 8. THANKFUL

TALK: God gave us His Words and we should thank Him for it!

ACTIVITY: Give each child a small bible or bible verse and encourage them to thank Jesus for it.



#### CORRESPONDING VERSE

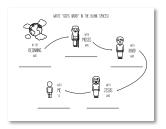
AND WE ALSO THANK GOD CONTINUALLY BECAUSE, WHEN YOU RECEIVED THE WORD OF GOD, WHICH YOU HEARD FROM US, YOU ACCEPTED IT NOT AS A HUMAN WORD, BUT AS IT ACTUALLY IS, THE WORD OF GOD, WHICH IS INDEED AT WORK IN YOU WHO BELIEVE.

1 THESSALONIANS 2:13

#### 9. NEVER GOES AWAY

TALK: God's Word was at the beginning, it's here now and it will be here forever! It will never go away!

ACTIVITY: Have the children write "God's Word" at each part of the timeline.



HEAVEN AND EARTH WILL
PASS AWAY, BUT MY WORDS
WILL NEVER PASS AWAY.
MATTHEW 24:35

#### 10. TREASURE

TALK: God's Words are like treasure! They are the bible, they can create, they feed us, they happen, they never fail, they are strong, we thank God for them and they never end! They are like treasure!

ACTIVITY: Have children paint the treasure box then fill it with the God's Word coins.




I HAVE TREASURED THE WORDS OF HIS MOUTH MORE THAN MY DAILY BREAD JOB 23:12

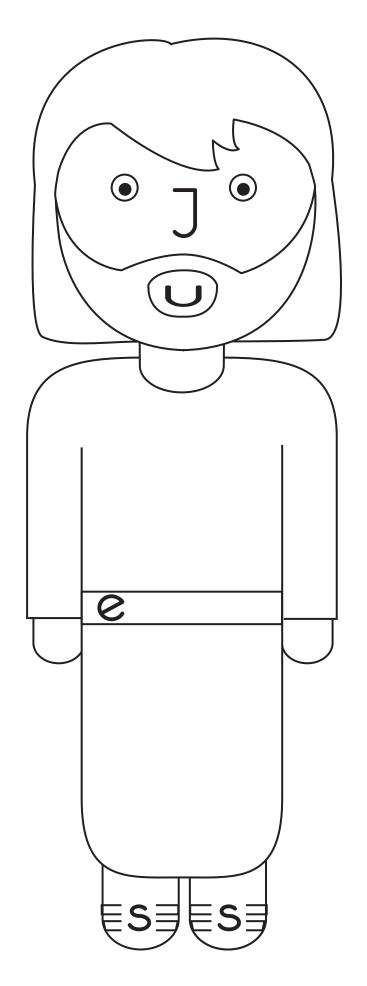
OPTIONAL: Hand out each child a bible verse to take home.

I HAVE TREASURED THE WORDS
OF HIS MOUTH MORE
THAN MY DAILY BREAD
JOB 23:12





FIND & CIRCLE "JESUS" THEN FILL IN JESUS WITH LETTERS!



## CUP OF WORDS

SMOOTHIE STRAW 1 SMALL CUP CUT IN HALF LETTERS SPELLING A SHORT WORD ON SEPERATE PAPER CUT INTO A CIRCULAR SHAPE PIECES OF PAPER CLARGER THAN THE DIAMETER OF THE OPENING OF THE CUP)

## CUP OF WORDS


CUT A HOLE IN THE BOTTOM OF THE CUP THE SIZE OF THE SMOOTHIE STRAW



CUT THE SMOOTHIE STRAW IN HALF

## CUP OF WORDS

PLACE THE STAW IN THE HOLE & TAPE TO THE CUP

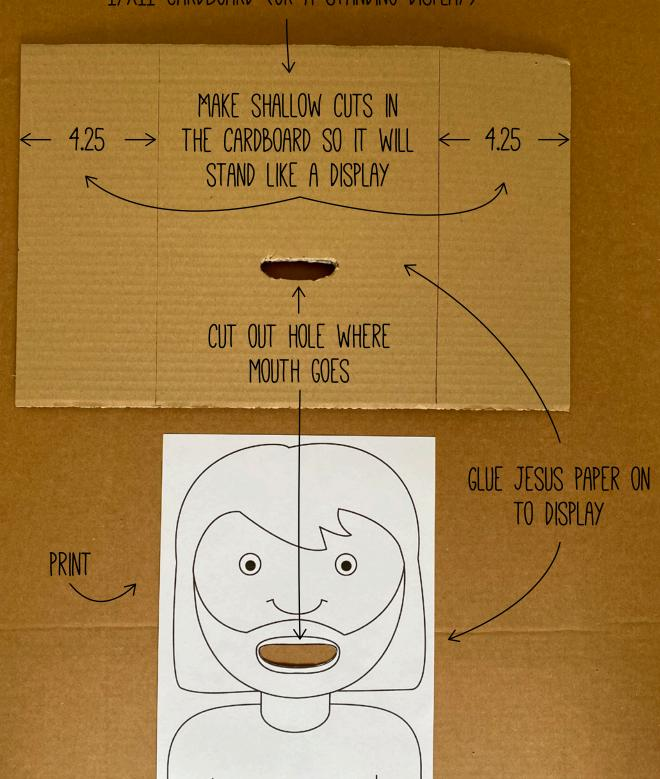



BEND THE EDGES OF THE LARGE PAPER UP & PLACE THE LETTERS ON TOP

INSERT THE LARGE PAPER
INSIDE OF THE CUP SO THAT
WHEN YOU BLOW THROUGH
THE STRAW THE PAPER WILL
COME OUT WITH THE WORDS

## JESUS DISPLAY

17X11 CARDBOARD (OR A STANDING DISPLAY)





# REJOICE ALWAYS

OBEY YOUR PARENTS

COLOSSIANS 3:20

1 THESSALONIANS 5:16



## GIVE THANKS

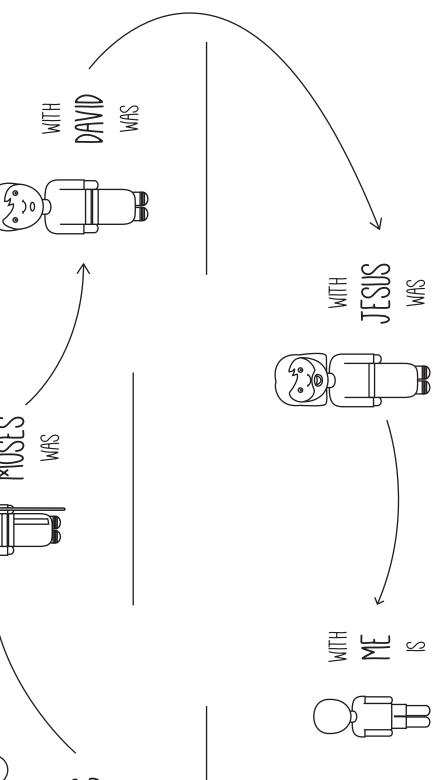
1 THESSALONIANS 5:18






**EPHESIANS 4:32** 







HAVE TREASURED THE WORDS OF HIS MOUTH MORE THAN MY DAILY BREAD

JOB 23:12

HAVE TREASURED THE WORDS

OF HIS MOUTH MORE THAN MY DAILY BREAD

JOB 23:12

JOB 23:12

HAVE TREASURED THE WORDS THAN MY DAILY BREAD OF HIS MOUTH MORE

I HAVE TREASURED THE WORDS
OF HIS MOUTH MORE
THAN MY DAILY BREAD

JOB 23:12