### TREE

#### TREE ROOTED IN JESUS

#### FOCUS

DEUTERONOMY 6:5, MATTHEW 4:4, LUKE 6:43-44, 1 CORINTHIANS 3:11 & 16:13 & PHILIPPIANS 4:8 Jesus is our foundation and gives us life, helping us to have good fruit!

#### MATERIALS

White paper for a tree hand (1 per child) 4 rocks (1 set per child) Rocks, bark, leaves and fruit coloring page (1 set per child) Bark necklace (1 per child) Leaves headband (1 per child) Fruit bracelets (1 set per child) Crayons, chalk, paint, tape and glue

#### ACTIVITIES

#### 1. INTRODUCTION

TALK: We are like a tree! From roots to leaves we need Jesus in every part of us!

ACTIVITY: Have your Tiny Arrow use their hand and arm to draw a tree on the paper.



#### CORRESPONDING VERSE

YOU SHALL LOVE THE LORD YOUR GOD WITH ALL YOUR HEART AND WITH ALL YOUR SOUL AND WITH ALL YOUR MIGHT. DEUTERONOMY 6:5

#### 2. ROCKS

TALK: A tree is so strong that it's roots can grow around and hold onto rocks in the soil! Just like a tree can hold onto something strong, we can have the Word as our strong foundation!

ACTIVITY: Paint the rocks then write, "Trust", "Follow", "Love", and "Obey" on each rock. Then glue the **paper rocks** to the base of your **hand tree**.



FOR NO ONE CAN LAY ANY FOUNDATION OTHER THAN THE ONE ALREADY LAID, WHICH IS JESUS CHRIST 1 CORINTHIANS 3:11

#### ACTIVITIES 3. ROOTS

TALK: We stand on God's Words and can use and remember them every day!

ACTIVITY: Draw a circle using chalk large enough for your Tiny Arrow to step in, and then place the 4 rocks a little distance away from the circle and draw lines going from the circle to the rocks!

#### 4. BARK

TALK: The bark on a tree is meant to protect the tree! It helps it grow strong and tall! Like a strong tree we stand firm on God's Words and do not sway or bend!

ACTIVITY: Draw lines on the tree bark sign and have your Tiny Arrow wear it as a necklace, then glue the bark verse on their hand tree.

#### 5. LEAVES

TALK: The leaves on a tree give life to the plant, just like what we think and say can give us life!

ACTIVITY: Cut out leaves and then write, "Eat the Word", "Breathe the Word", "Drink the Word", and "Live the Word" on each leaf. Then tape them to the headband and place it on your Tiny Arrow's head. Afterwards, glue the leaves on the hand tree.

#### 6. GOOD FRUIT

TALK: When we have a solid foundation, protecting what we have been given and are getting the right nutrients we can bear good fruit!

ACTIVITY: Help your Tiny Arrow color, assemble and wear the good fruit bracelets then stand on the chalk circle with their necklace, headband and bracelets on and go over each part of the tree. Then glue the good fruit on to their hand tree.

#### OPTIONAL: Hand out each child a bible verse to take home.

NO GOOD TREE BEARS BAD FRUIT, NOR DOES A BAD TREE BEAR GOOD FRUIT. LUKE 6:43

#### CORRESPONDING VERSE

MAN SHALL NOT LIVE ON BREAD ALONE, BUT IN EVERY WORD THAT COMES FROM THE MOUTH OF GOD. MATTHEW 4:4



BE ON YOUR GUARD; STAND FIRM IN THE FAITH; BE COURAGEOUS; BE STRONG. 1 CORINTHIANS 16:13





FINALLY, BROTHERS AND SISTERS, WHATEVER IS TRUE, WHATEVER IS NOBLE, WHATEVER IS RIGHT, WHATEVER IS PURE, WHATEVER IS LOVELY, WHATEVER IS ADMIRABLE—IF ANYTHING IS EXCELLENT OR PRAISEWORTHY— THINK ABOUT SUCH THINGS. PHILIPPIANS 4:8

NO GOOD TREE BEARS BAD FRUIT, NOR DOES A BAD TREE BEAR GOOD FRUIT. EACH TREE IS RECOGNIZED BY ITS OWN FRUIT. 1046 6:43-44

# FOUNDATION ROCKS

#### PAINT THEN WRITE ON ROCKS

WRITE "FOLLOW"

WRITE "LOVE"

WRITE "TRUST"

WRITE "OBEY"

#### PRINT & CUT OUT



#### PRINT & CUT OUT



THEN THE LORD GOD FORMED A MAN FROM THE DUST OF THE GROUND AND BREATHED NTO HIS NOSTRUS THE BREATH OF LIFE, AND THE MAN BECOME A LIVING BEING. GROSES 27




whoever believes in me, as scripture has sad, rivers of living water will flow from within them. Join 738

EAT THE WORD





Man Shall not live on bread alone, but in every word that comes from the mouth of god. Matthew 44




LIVE THE WORD

TAKE THE MATCHING PIECES

DRINK THE WORD

WHOEVER BELIEVES IN ME, AS SCRIPTURE HAS SAD, RNERS OF LIVING WATER WILL FLOW FROM WITHIN THEM. JOIN 738

BEND DOWN THE TOP OF THE FIRST ONE SLIGHTLY



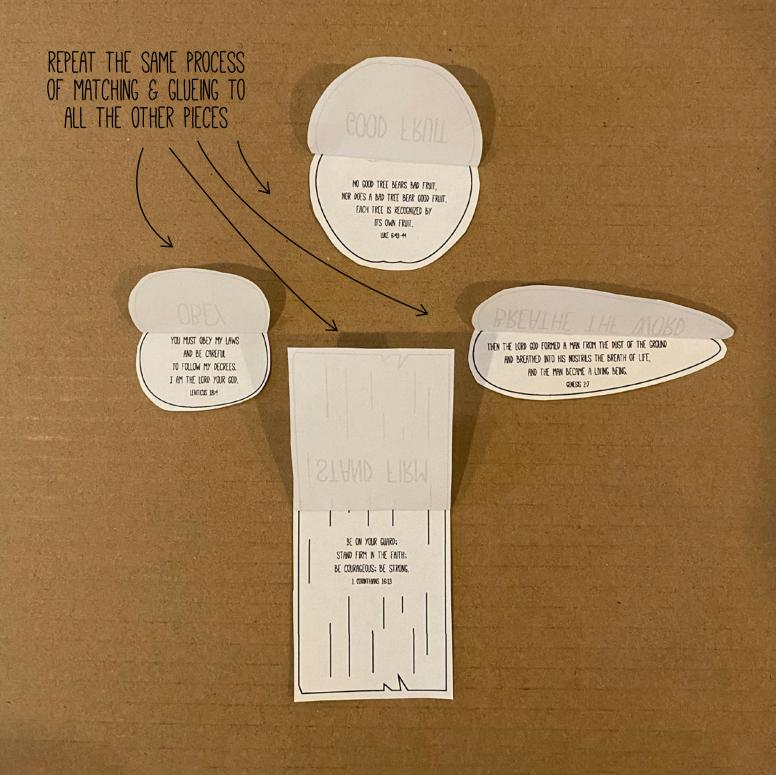
ADD GLUE TO THE BENT PART


WHOEVER BELIEVES IN ME, AS SCRIPTURE HAS SAID, RIVERS OF LIVING WATER WILL FLOW FROM WITHIN THEML JOIN 738



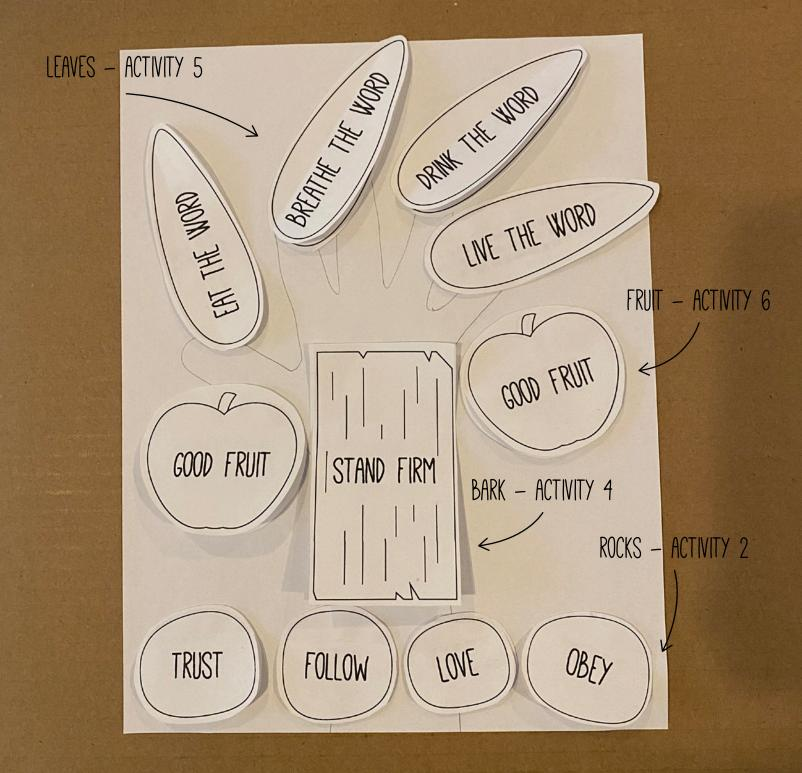
WHOEVER BELEVES IN ME, AS SCRIPTURE HAS SAID, RIVERS OF LIVING WATER WILL FLOW FROM WITHIN THEM JOIN 738

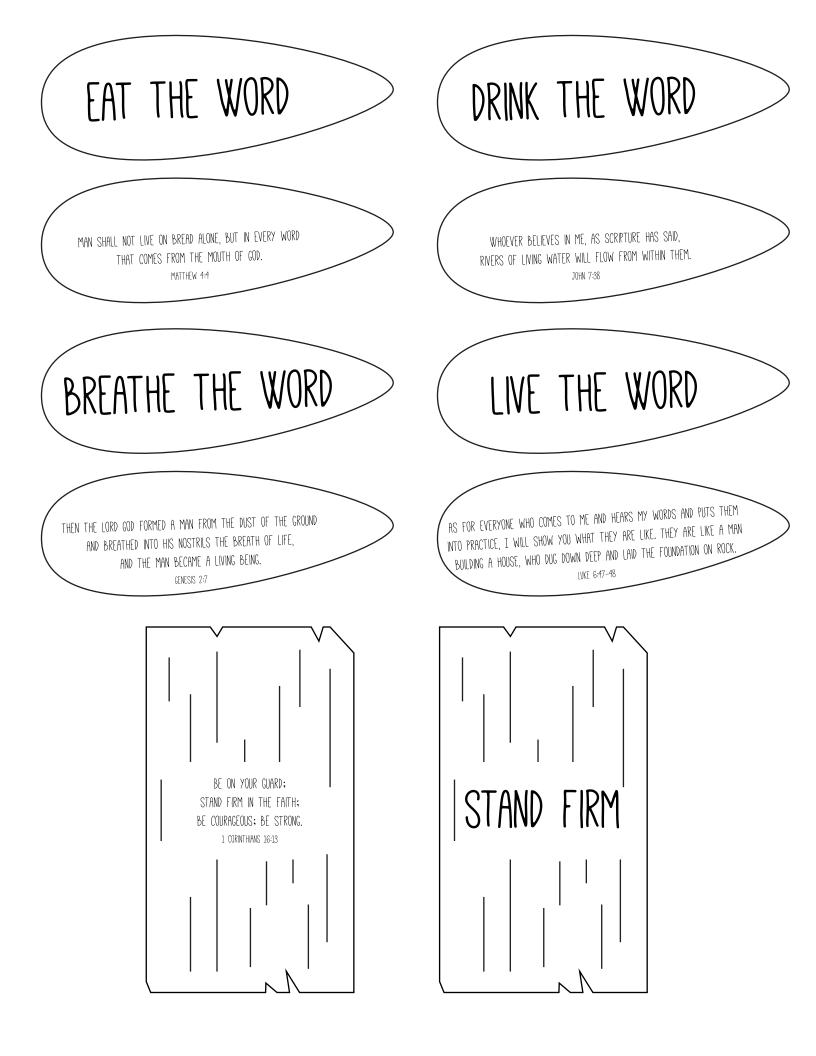
GLUE ON TOP OF THE VERSE VERSION SO WHEN OPENED YOU CAN READ THE VERSE

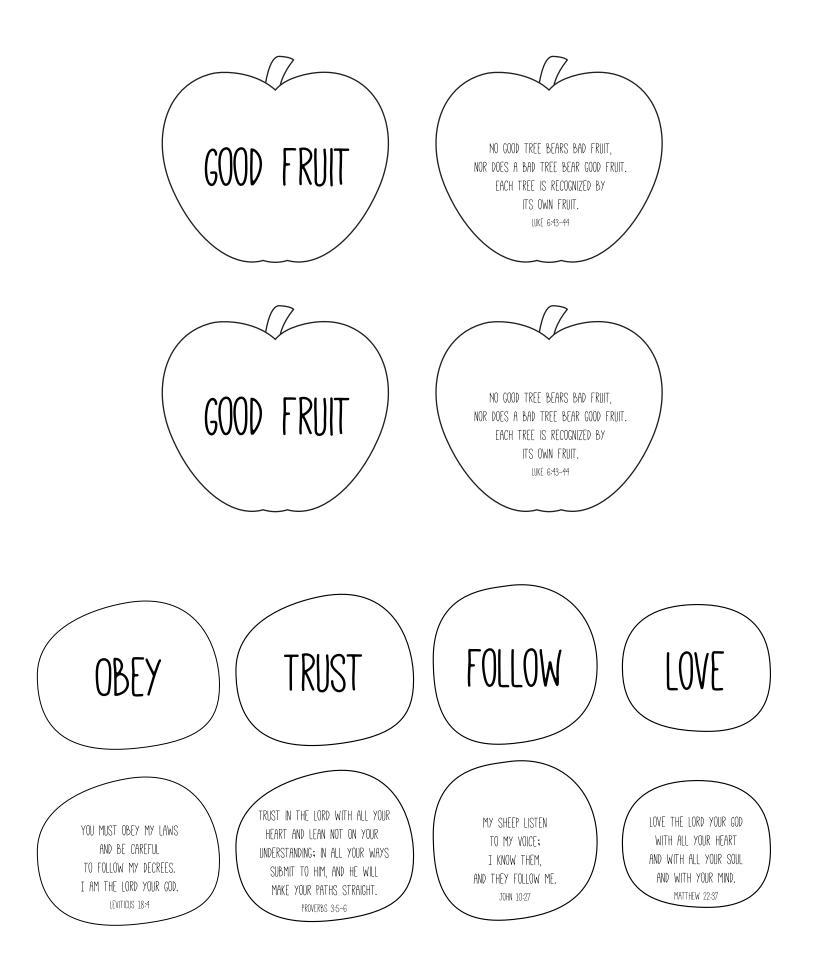




#### PLACE & GLUE THE PIECES ON THE HAND



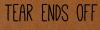




### BARK NECKLACE



24" OF YARN



### BARK NECKLACE

TIE ENDS TOGETHER

MAKE 2 HOLES WITH A HOLE PUNCH & STRING YARN THROUGH THE HOLES


STAND FIRM

WRITE "STAND FIRM"

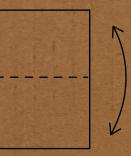
GREEN CONSTRUCTION PAPER

 $\checkmark$ 

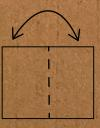
CUT OFF 2 1" PIECES FROM THE END



FOLD LEFTOVER PAPER IN HALF HORIZONTALLY

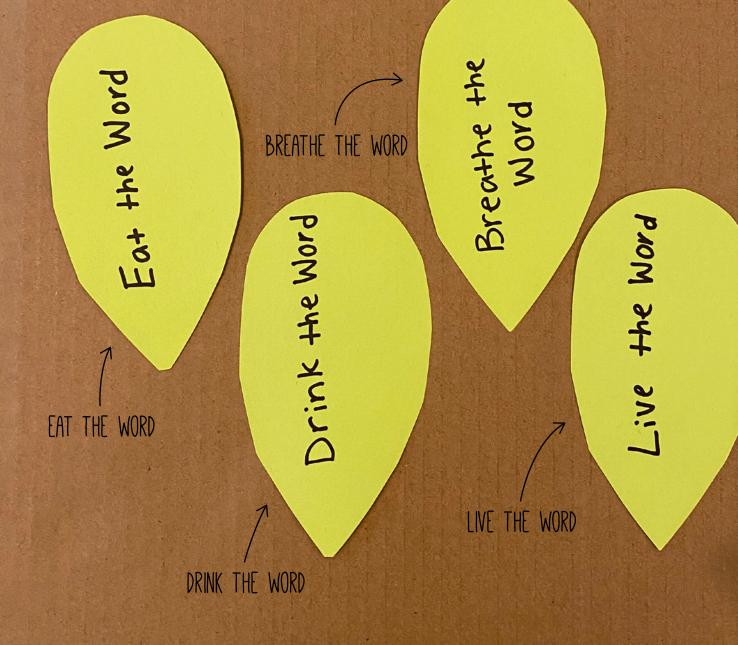


FOLD PAPER IN HALF VERTICALLY



CUT OUT LEAF SHAPE (MAKES 4 LEAVES)

#### WRITE ON EACH LEAF



BREATHER WORD

TAPE THE LEAVES ON THE HEADBAND

Eat the Word

TAPE THE ENDS TOGETHER

Breathe the Browhord -ive the Mora

TAPE THE OPPOSITE ENDS TOGETHER THE SIZE OF THE CHILD'S HEAD

### FRUIT BRACELETS

### GOOD FRUIT

2 10" PIECES OF YARN

PRINT & CUT OUT

### GOOD FRUIT

## FRUIT BRACELETS


THE ENDS TOGETHER  $\rightarrow$ 

MAKE A HOLE WITH A HOLE PUNCH

STRING YARN THROUGH HOLE

#### GOOD FRUIT

### GOOD FRUIT



NO GOOD TREE BEARS BAD FRUIT, NOR DOES A BAD TREE BEAR GOOD FRUIT.

LUKE 6:43

NO GOOD TREE BEARS BAD FRUIT, NOR DOES A BAD TREE BEAR GOOD FRUIT. LUKE 6:43 NO GOOD TREE BEARS BAD FRUIT, NOR DOES A BAD TREE BEAR GOOD FRUIT. LUKE 6:43

NO GOOD TREE BEARS BAD FRUIT, NOR DOES A BAD TREE BEAR GOOD FRUIT. LUKE 6:43